BERMAD Fire Protection



Pneumatically Controlled, On-Off Deluge Valve

Model: FP 400E-4D



Typical Applications



Offshore installations



Marine environments



Self contained dry systems



Freezing environments



Sea water/corrosive water supplies



Foam applications



Single interlock pre-action

Features and Benefits

- Pneumatic PORV –
 Best suited for corrosive and freezing conditions
 Remote reset Shut-off on remote command
- Remote reset Shut-on on remote command
 One-piece molded elastomeric moving part –
- No maintenance required
- **Simple design –** Cost effective
- Obstacle-free full bore Uncompromising reliability
- Factory pre-assembled trim Out-of-box quality
- In-line serviceable Minimal down time

Optional Features

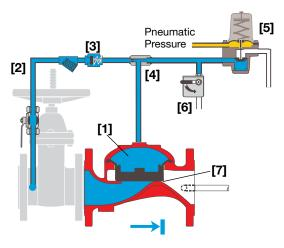
- Alarm pressure-switch (option code: P or P7)
- Seawater service (add FS as prefix to model)
- Valve Position Single/Double Limit Switches



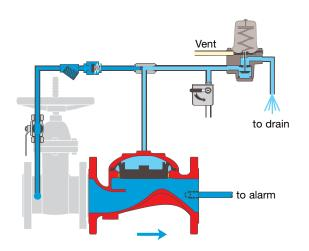
Operation

The BERMAD Model FP 400E–4D is suitable for systems that include dry pilot lines with pneumatic closed fusible plugs (thermal releases), and piping systems with a wide variety of open nozzles. Being pneumatically controlled, the Model FP 400E–4D is recommended in freezing environments and/or with corrosive water supply. In the SET position the line-pressure, which is supplied to the main valve's control chamber [1] through the priming line [2], a Check Valve [3] and an Accelerator [4] with priming restriction, is trapped by the Check Valve, by a Pneumatic Pressure Operated Relief Valve (PORV) [5], held closed, and by a closed Manual Emergency Release [6]. The trapped pressuer holds the main valve's diaphragm and plug against the valve seat [7], sealing it drip-tight and keeping the system piping dry. The PORV is held closed by the maintained pneumatic pressure in the detection dry pilot line.

Under FIRE or TEST conditions, a pilot line pneumatic pressure drop, opens the PORV causing water to exit through the Accelerator faster than it can be supplied. Pressure is then released from the main valve control chamber through the opened PORV, or the Manual Emergency Release, allowing the main valve to fully open and water to flow into the system piping and to the alarm device (if mounted).



Valve Closed (set position)



Valve Open (operating condition)

Engineer Specifications

- The On-Off deluge valve shall be **Australian Standard SSL**, pneumatically controlled, elastomeric type globe valve with a **rolling-diaphragm**.
- The valve shall have an **unobstructed flow path**, with no stem guide or **supporting ribs**.
- Valve actuation shall be accomplished by a fully peripherally supported, one-piece balanced rolling-diaphragm, vulcanized with a rugged radial seal disk. The diaphragm assembly shall be the only moving part.
- The valve shall have a removable cover for quick in-line service enabling all necessary inspection and servicing.
- The control trim materials shall be S.S.316 tubing and fittings and plated brass accessories, including Y strainer, Accelerator, Pressure-Operated Relief Valve, and Manual Emergency Release.
- The control trim shall be supplied as an assembly, pre-assembled and hydraulically tested at an ISO 9000 and 9001 certified factory.
- The pneumatically controlled, On-Off deluge valve shall open in response to pilot line pneumatic pressure drop.



BERMAD Fire Protection

Model: FP 400E-4D



System Components 1 - Main Valve, BERMAD FP 400E Series - Accelerator with Priming Restriction 2B - Priming Strainer 4B 6B - Pneumatic Pressure Operated Relief Valve (PORV) 7B - Check Valve 15B - Manual Emergency Release 18B - Priming Ball Valve Optional AMD - Air Maintenance Device S - Valve Position Limit Switch / Switches ° ° ° 1 4B 7B 2B 6B Regulated Pneumatic 18B Pressure Supply, AMD, Air Maintenance Device 15B Hydraulic \Diamond Pneumatic Atmosphere

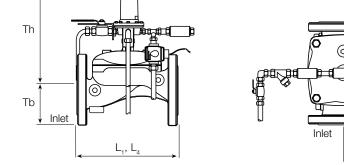


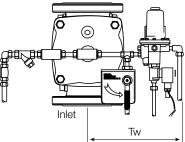
BERMAD Fire Protection

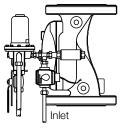
Model: FP 400E-4D

400 Series

Technical Data







Size		1 ½"		2"		21⁄2"		3"		4"		6"		8"		10"		12"	
		mm	inch	mm	inch	mm	inch	mm	inch	mm	inch	mm	inch	mm	inch	mm	inch	mm	inch
Dimensions	L ₁ ⁽¹⁾	205	8 ¹ / ₁₆	205	81/16	205	8 ¹ / ₁₆	257	10²/16	320	1210/16	415	165/16	500	1911/16	607	2314/16	725	28%16
	L ₄ ⁽²⁾	205	8 ¹ / ₁₆	205	8 ¹ / ₁₆	N/A	N/A	257	10²/16	320	1210/16	N/A	N/A	500	1911/16	N/A	N/A	N/A	N/A
	Tw	255	10 ¹ / ₁₆	255	1 0 ¹ / ₁₆	255	10 ¹ / ₁₆	255	10 ¹ / ₁₆	255	10 ¹ / ₁₆	255	101/16	255	10 ¹ / ₁₆	255	101/16	255	10 ¹ / ₁₆
	Tb	64	28/16	78	3 ¹ / ₁₆	89	3 ⁸ / ₁₆	100	3 ¹⁵ /16	115	4 ⁸ / ₁₆	140	5 ⁸ /16	172	6 ¹² /16	204	8 ¹ / ₁₆	242	9 ⁸ / ₁₆
	Th	289	11 ⁶ / ₁₆	289	11 ⁶ / ₁₆	301	1 1 ¹⁴ / ₁₆	325	1213/16	345	13 ⁹ /16	420	16%/16	471	18 ⁹ /16	471	18%16	588	23²/16

Notes:

1. L, is for flanged ANSI #150 and ISO PN16.

2. L₄ is for grooved end connections (Ductile Iron Only).

Connection Standard

- Flanged: ANSI B16.42 (Ductile Iron), B16.5 (Steel & Stainless Steel), B16.24 (Bronze)
- ISO PN16
- Grooved: ANSI/AWWA C606 for 2, 3, 4, 6 & 8" Water Temperature
- 0.5 50°C (33 122°F)

Manufacturers Standard Materials

- Main valve body and cover
- Ductile Iron ASTM A-536
- Main valve internals
- Stainless Steel 304 & Cast Iron **Control Trim System**
- Brass control components/accessories
- Stainless Steel 316 tubing & fittings
- **Elastomers**
- Nylon fabric reinforced polyisoprene NR Coating
- Electrostatic Powder Coating Polyester, Red (RAL 3002)

Available Sizes

• 11/2, 2, 21/2, 3, 4, 6, 8, 10 & 12"

Pressure Rating

Max. working pressure: 250 psi (17 bar)

PORV Setting

4. Data is for envelope dimensions, specific component positioning may vary.

3. Provide adequate space around valve for maintenance.

Valve opens on pilot line pressure drop factory set: 20 psi (1.5 bar)

Optional Materials

Main valve body

- Carbon Steel ASTM A-216 WCB
- Stainless Steel 316
- Ni-Al-Bronze ASTM B-148

Control Trim

- Stainless Steel 316
- Monel) and Al-Bronze
- Hastalloy C-276 Elastomers
- NBR
- EPDM
- Coating

• High Build Epoxy Fusion-Bonded with UV Protection, Anti-Corrosion



bermadfire@bermad.com • www.bermad.com

The information herein is subject to change without notice. BERMAD shall not be held liable for any errors. All rights reserved. © Copyright by BERMAD. PE4PE-4D 11